



CONCRETE BATCHING PLANT

60 m³/h

CONCRETE PRODUCTION AT A CAPACITY OF 60 m³/h:

- STATIONARYMIX ST-60
- MODULMIX ST-60
- COMPACTMIX ST-60







STATIONARYMIX ST-60



- TRANSPORTATION WITH 4 TRUCKS
- **EASY TRANSPORTATION THANKS TO HINGE SYSTEM**
- HIGH QUALITY RAW MATERIAL
- QUICK SERVICE AND SPARE PARTS
- STRONG MIXER WEARING PLATES
- **EXCELLENT PERFORMANCE ON HEAVY-DUTY CONDITIONS**
- **ECONOMIC DESIGN TO REDUCE COSTS**



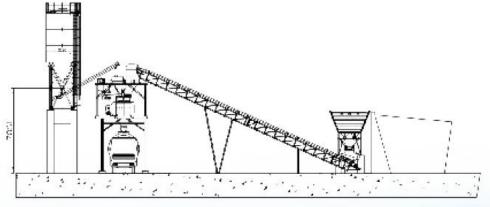


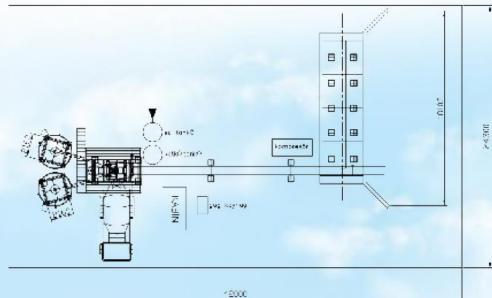
STATIONARYMIX ST-60





CAPACITY / HR	m ³ /h	60
MIXER TYPE		Planetary Twin Shaft
MIXER CAPACITY	Liter	1000
DRY FILLING CAPACITY	Liter	1500
COMPACTED CONCRETE - OUTPUT	Liter	1000
AGGREGATE STOCKING	m^3	45-80
AGGREGATE COMPARTMENTS		3-4
AGGREGATE WEIGHING HOPPER CAPACITY	m ³	4
CEMENT WEIGHING HOPPER CAPACITY	Liter	600
WATER WEIGHING HOPPER CAPACITY	Liter	350
TOTAL POWER	kW	105
VOLTAGE (various alternatives)	400V-50HZ	





MODULMIX ST-60

- TRANSPORTATION WITH A SINGLE TRUCK EXCEPT THE SILO
- HIGH QUALITY RAW MATERIAL
- **QUICK SERVICE AND SPARE PARTS**
- STRONG MIXER WEARING **PLATES**
- **EXCELLENT PERFORMANCE ON HEAVY-DUTY CONDITIONS**
- **ECONOMIC DESIGN TO REDUCE** COSTS

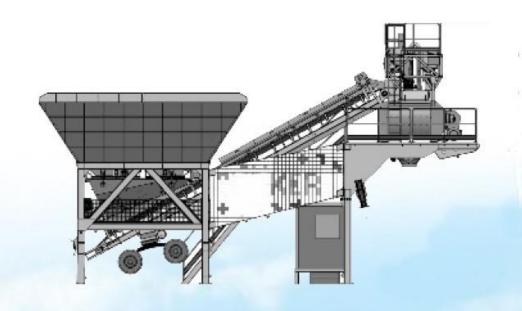


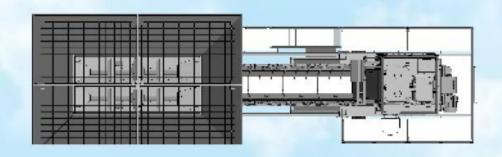


MODULMIX ST-60



CAPACITY / HR	m ³ /h	50-60
MIXER TYPE	m ³	Planetary Twin Shaft
DRY FILLING CAPACITY	Liter	1500
COMPACTED CONCRETE - OUTPUT	Liter	1000
AGGREGATE DEPOLAMA	m^3	4×10=40
AGGREGATE COMPARTMENTS	Each	4
AGGREGATE WEIGHING HOPPER CAPACITY	m ³	4
ADDITIVE HOPPER CAPACITY	kg	15
CEMENT WEIGHING HOPPER CAPACITY	Liter	800
WATER WEIGHING HOPPER CAPACITY	Liter	300
TOTAL POWER	kW	105
AGGREGATES LOADING SYSTEM	mm	800x14000
VOLTAGE (various alternatives)	400V-50HZ	





COMPACTMIX ST-60

- SHIPPED INSIDE A SINGLE CONTAINER OR TRUCK
- 2 TRANSFER OF CONCRETE FROM THE MIXER TO THE TRUCK MIXER BY BELT
- 3 EASE OF REPLACING THE PLANT THANKS TO ITS TOWABLE FEATURE
- 4 FULLY AUTOMATED BY COMPUTER AND MANUAL BUTTONS
- 5 THE PLANT TYPE WITH MINIMUM POWER CONSUMPTION
- 6 SPECIAL ECONOMIC DESIGN REDUCING OPERATING COSTS

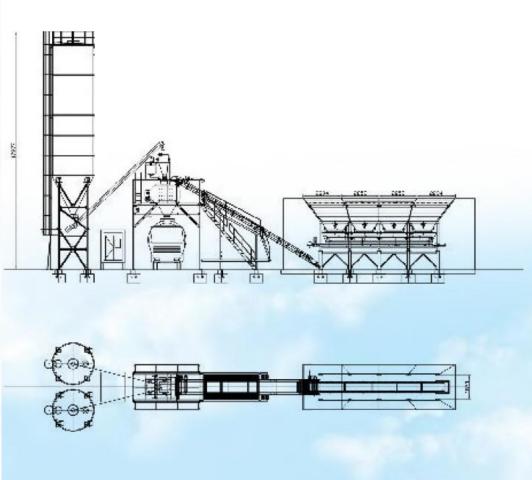




COMPACTMIX ST-60



CAPACITY / HR	m ³ /h	60
MIXER TYPE	m ³	Planetary Twin Shaft
MIXER CAPACITY	Liter	1000
DRY FILLING CAPACITY	Liter	1500
COMPACTED CONCRETE - OUTPUT	Liter	1000
AGGREGATE STOCKING	m^3	45-80
AGGREGATE COMPARTMENTS	Each	3-4
AGGREGATE WEIGHING HOPPER CAPACITY	m ³	4
ADDITIVE HOPPER CAPACITY	kg	15
CEMENT WEIGHING HOPPER CAPACITY	Liter	800
WATER WEIGHING HOPPER CAPACITY	Liter	300
TOTAL POWER	kW	105
VOLTAGE (various alternatives)	400V-50HZ	









www.stainmann.com



info@stainmann.com



+38 (067) 801 77 00



facebook.com/ StainmannMaschinenbau

instagram.com/ stainmannmachinenbau



www.youtube.com/channel/ stainmann